This presentation was given by Greg Andrew, Marin Municipal Water District, at a meeting of the Statewide Coho Recovery Team, March 1,2016


Please note that any views given in this presentation do not necessarily represent those of California Department of Fish & Wildlife

Salmon Spawning in Lagunitas & Walker Creek MMWD Fisheries Program

Gregory Andrew (MMWD) Coho Recovery Team Meeting
March I, 2016 Sacramento, CA







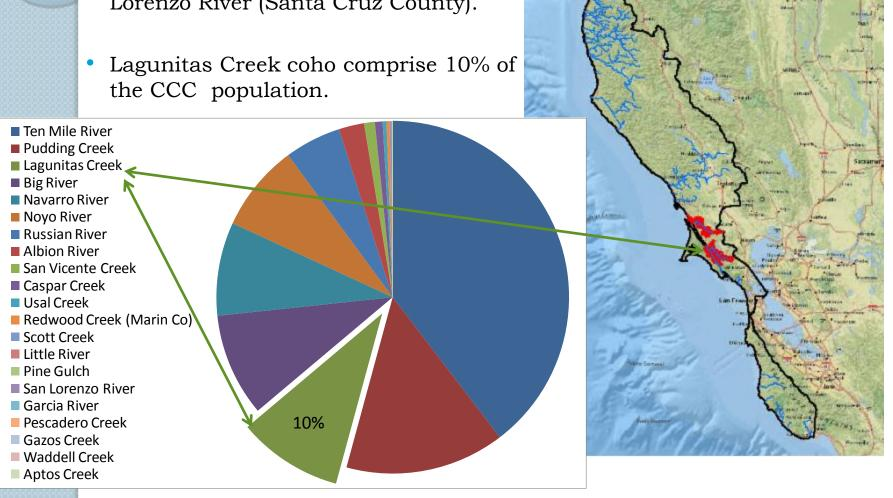


BACKGROUND

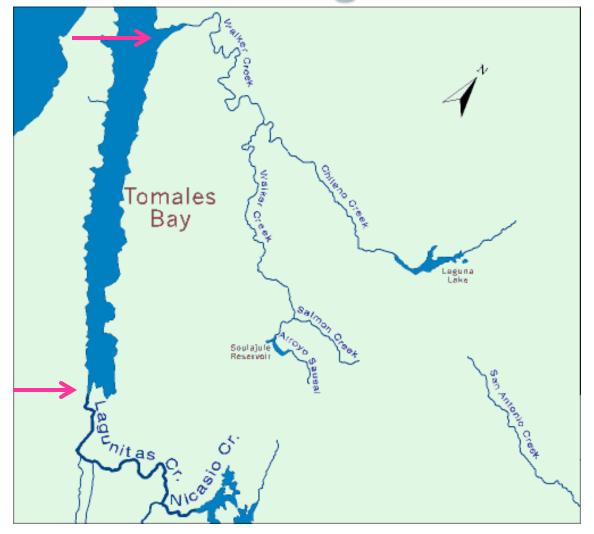


Central California Coast Coho Salmon

Coho salmon within the Central California Coast (CCC) "Evolutionarily Significant Unit," are genetically similar. Coastal drainages from Punta Gorda (Mendocino County) south to the San Lorenzo River (Santa Cruz County).




No Sand Bars into Lagunitas or Walker



- No sand bar forms at the creek mouth, which is somewhat unique for coastal California streams.
- This means salmon and steelhead can migrate into or out of the creek without waiting for the creek mouth to be open for passage.

Salmon & Steelhead Life Cycle Our surveys track all freshwater life stages Estuary Freshwater Rearing Rearing "smolts" Emergence "Juveniles" -Incubation Growth and Spawning Maturation Migration to Spawning Areas ESTUARY **OCEAN** RIVER

SPAWNER SURVEYS



Spawning



Spawning



Surveys



Finding fish and redds

Surveys



Measure redd dimensions(length X width)

Surveys



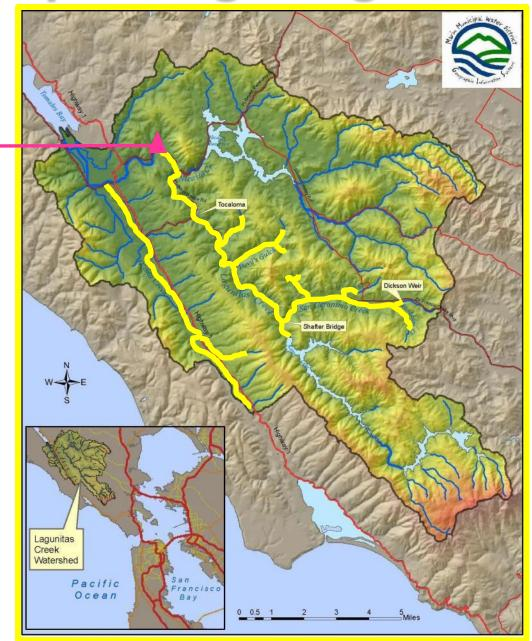
Flag & GPS redd locations in the creek

POPULATION TRENDS

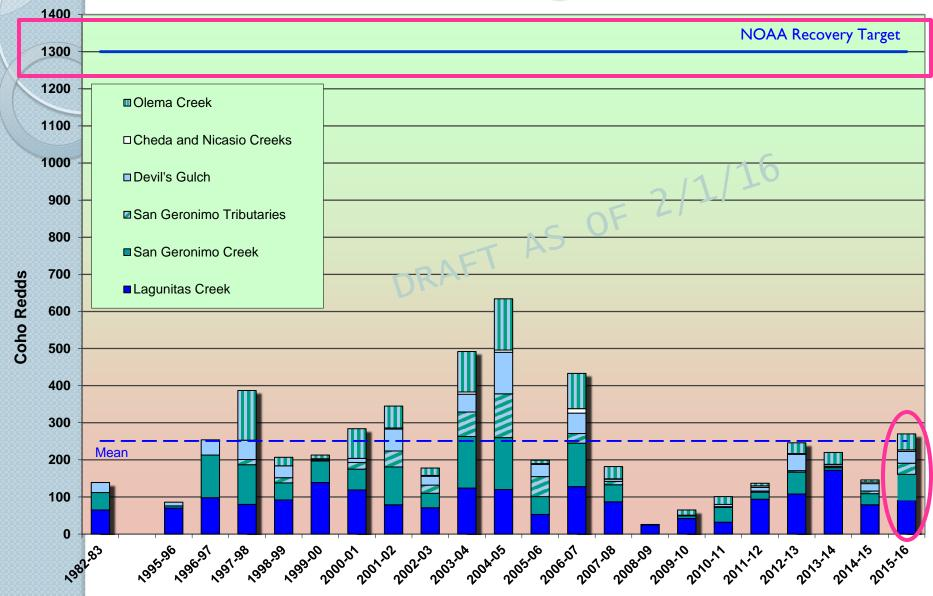


Adult Spawning - Lagunitas Creek

DIDSON

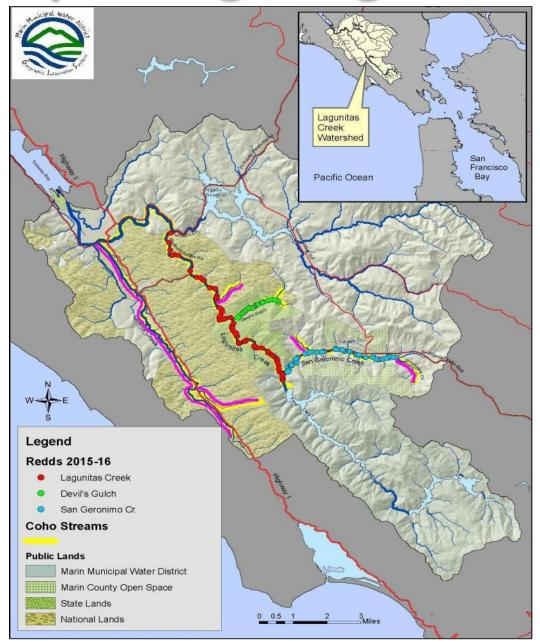


Coho Trends - Lagunitas Creek

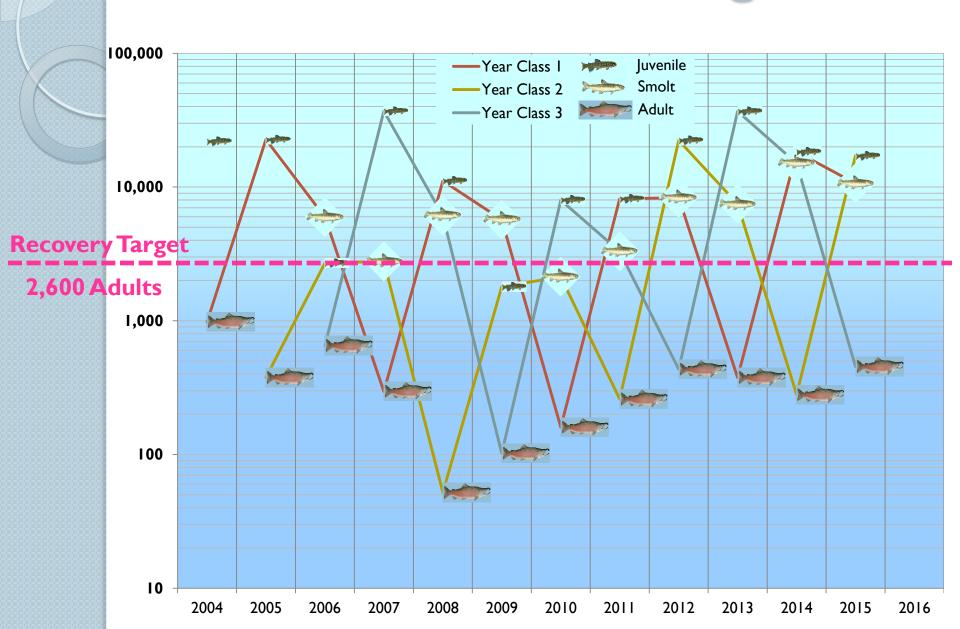


Notes: The NOAA recovery target is 2,600 adults by the year 2120, or 1,300 redds assuming two fish per redd. The current year class is indicated by shadow.

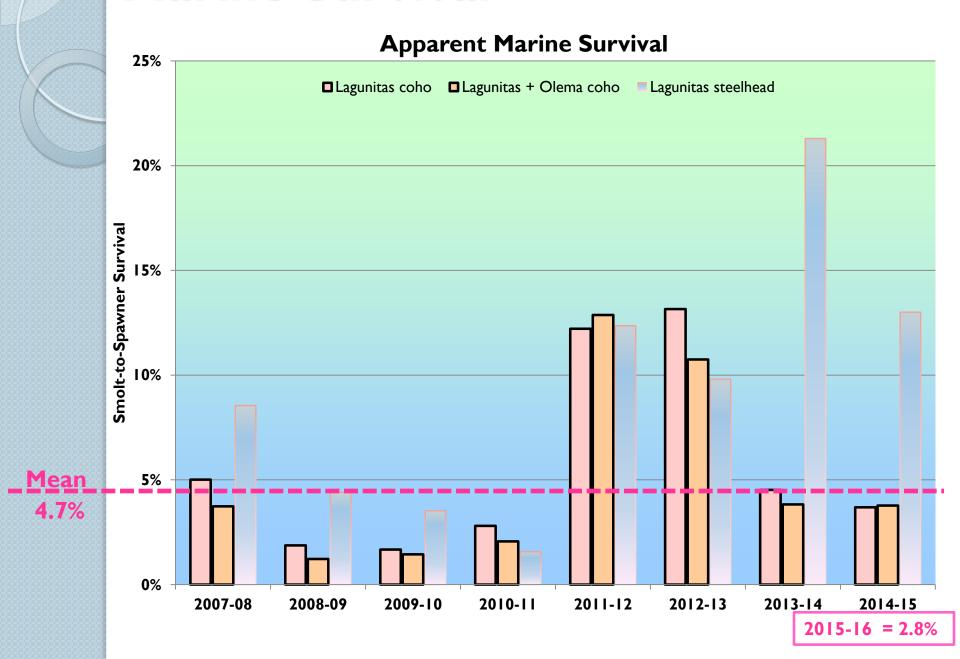
Adult Spawning - Lagunitas Creek



Coho Year Class & Life Stage Trends



Marine Survival



Adult Spawning - Walker Creek

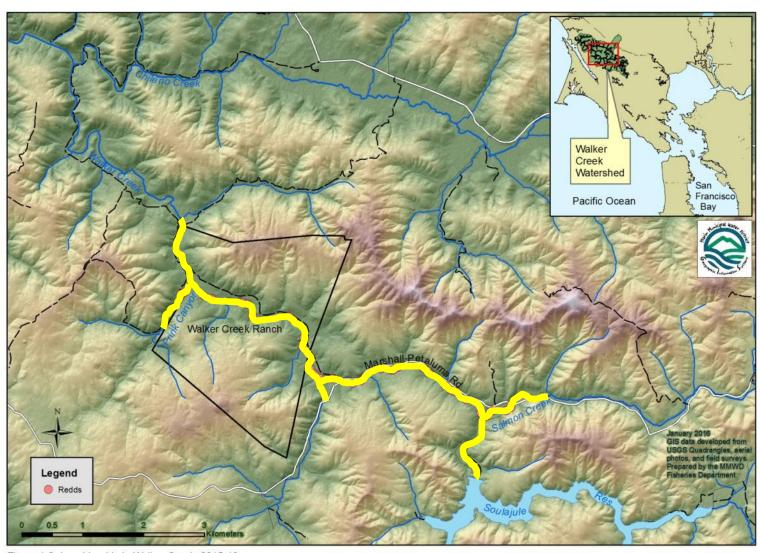


Figure 1.Salmonid redds in Walker Creek, 2015-16

Adult Trends - Walker Creek

Years	Coho Released	Life Stage Released	Coho Redds	Adult Coho	Steelhead Redds	Adult Steelhead
2003/04	80*	Adults	2	80*	11	22
2004/05	87*	Adults	4	87*	1	2
2005/06	40*	Adults	0	40*	0	0
2006/07	3,400	Smolts	7	14	19	38
2007/08	57*	Adults	4	57*	46	92
2008/09	500	Fingerlings	1	2	17	34
2009/10	0	-	2	4	12	24
2010/11	6,500	Fingerlings	0	0	0	0
2011/12	12,000	Fingerlings	0	0	36	72
2012/13	10,000	Fingerlings	1	2	18	36
2013/14	7,000	Fingerlings	6	12	33	66
2014/15	7,600	Fingerlings	10	20	0	?
2015/16	2,200	Fingerlings	31	62	6	12

^{*} Adult coho in Walker Creek are those released during stocking



Adult Spawning - Walker Creek

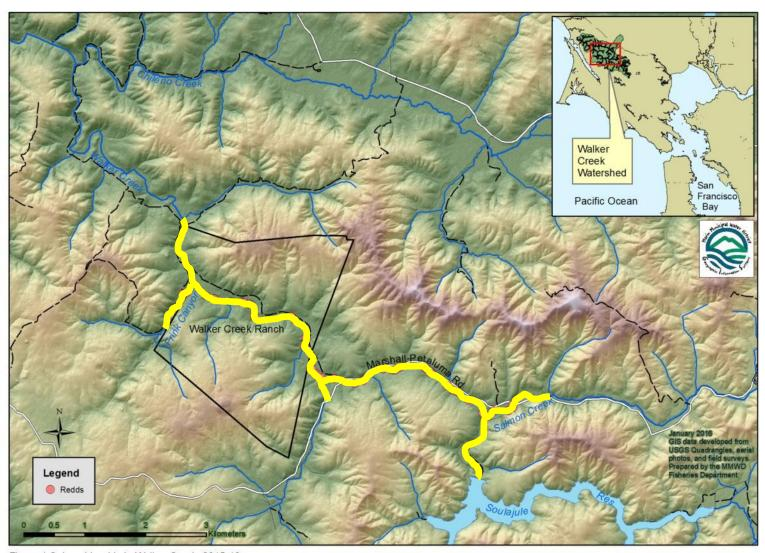


Figure 1.Salmonid redds in Walker Creek, 2015-16

RECOVERY ACTIONS



Winter Habitat Enhancement



CMP Sample Frame Development



Thank You

